CMEYRA®



REHA

Daily routine means that we perform many activities subconsciously, as their constant repetition has made them become a habit. By contrast, every move an elderly or disabled person makes demands their full concentration. Intelligent products tailored to the needs of people with limited mobility help them to cope with daily living. This brochure outlines some of our rehabilitation products.

At a glance

BATHROOM & TOILET



TOILET SEAT RAISERS & ARMRESTS



DUBASTAR



MOBALUX PAGE 8



STAINLESS STEEL HANDRAILS PAGE 10



STEP PAGE 9



MCWET WHEELED **SHOWER CHAIR &** COMMODE PAGE 11



HCDA WHEELED COMMODE

WALKING



IDEAL ROLLATOR PAGE 14

SITTING & LYING



PETERMANN TRANSFER CATAPULT SEAT **& REPOSITIONING AIDS** PAGE 17 PAGE 16





LUMBAR SUPPORT & ARTHRODESIS CHAIR



MATRIX 1.100 PAGE 20

DAILY LIVING



HOISTS & ACCESSORIES DAILY LIVING AIDS





SLIP BAG

FOR MORE PRODUCTS AND INFORMATION VISIT WWW.MEYRA.COM

TOILET SEAT RAISERS

The toilet seat raisers enhance safety when using the toilet and are a helpful aid for supporting people with limited mobility.

- Easy to clean
- Easy assembly
- High durability



Molett toilet seat raiser Order no. 30 11 53 2 (with lid) Order no. 30 11 52 2 (without lid)

- Increase in seat height by approx. 10 cm
- Anatomical seat with hygiene cut-away



Trilett 2 toilet seat raiser Order no. 30 11 49 2

- Integrated anatomical seat with lid
- Easy adjustment to three different heights
- Robust plastic armrests, swivel up and detachable



	Molett	Trilett 2
Width in mm	380 ¹⁾	570
Depth in mm	430	520
Height in mm	100	530 ²⁾ / 200 ³⁾
Aperture dimensions	210 x 270	215 x 260
Colour	white	white
Weight in kg	1/3	
Load capacity in kg	150	110

¹⁾ without screw connection

2) incl. armrests

3) armrests to seat



Toilet seat raiser **4575, soft** Order no. 8451240 (with lid)

Order no. 84 51 24 5 (without lid)

- with hygiene cut-away sectionWell-secured by overhanging edge



Toilet seat cushion

Order no. 30 10 50 2

- Made of soft PU foam
- Suitable for use on most toilet seats due to specially integrated overlap



Child toilet seat

Order no. 30 10 58 2

with armrests and backrest

Order no. 30 10 39 2 (up to 6 years of age) Order no. 30 10 40 2 (up to 12 years of age)



Toilet armrests

Order no. 30 10 32 3

- with seat and lid
- Flip-up armrests
- Simple assembly (universal attachment)
- Completely replaces the existing system
- Minimum 160 mm between wall and toilet bowl

Toilet seat raiser 4575, soft	Toilet seat cushion	Child toilet seat	Child toilet seat with armrests and backrest	Toilet armrests
		330 (up to abduction wedge 280)	290 (up to abduction wedge 225) 330 (up to abduction wedge 280)	
		330	270 / 330	
410	380	395	360 / 395	610 (outside) 490 (between armrests)
420	430	470	290 / 470	
		195	430 / 550	250 (armrests)
110	35			
		150	39.5 / 515	
215 x 260 ¹⁾		170 x 220	140 x 180 / 170 x 220	
light grey	blue	blue	blue	white
1.2	1.1			5
120	130	50	50	130 (armrests: 75)
	410 420 110 215 x 260 ¹⁾ light grey 1.2	raiser 4575, seat cushion 410 380 420 430 110 35 215 x 260¹¹ light grey blue 1.2 1.1	raiser 4575, seat cushion soft 330 (up to abduction wedge 280) 410 380 395 420 430 470 110 35 150 215 x 260¹¹) 170 x 220 light grey blue blue 1.2 1.1	raiser 4575, soft seat cushion soft with armrests and backrest 330 (up to abduction wedge 280) 290 (up to abduction wedge 225) 330 (up to abduction wedge 280) 410 380 395 360 / 395 420 430 470 290 / 470 110 35 430 / 550 215 x 260¹¹) 150 39.5 / 515 215 x 260¹¹) 170 x 220 140 x 180 / 170 x 220 light grey blue blue blue 1.2 1.1



DUBASTAR

DuBaStar shower chair with backrest

Order no. 30 16 71 2









DuBaStar shower stool with backrest, folding

Order no. 30 16 72 2

- With hygiene cut-away section
- With armrests
- Adjustment to four different heights



DuBaStar folding shower seat

Order no. 30 16 73 2

- With hygiene cut-away section
- Space-saving fold-up model
- Adjustment to four different heights
- Without fitting kit



DuBaStar shower stool with armrests

Order no. 30 16 70 2

- With hygiene cut-away section
- With armrests
- Adjustment to four different heights



DuBaStar bath board Order no. 30 12 90 2 (69 cm) Order no. 30 12 91 2 (74 cm)

- Elevated seating position
- Adjustable feet for a firm fit
- Seat surface with drainage
- Hand grip for more safety

11.5 cm

480 mm



DuBaStar bath seat

Order no. 30 16 74 2

- With hygiene cut-away section
- Adaptable to bath width



DuBaStar bath seat

Order no. 30 16 75 2

- With hygiene cut-away section
- with backrest
- Adaptable to bath width



With their high-grade bath aids, the DuBaStar and MoBaLux bath seat series meet the requirements of the Medical Aids Index (HMV). Their timeless, ergonomic design in white makes them a perfect fit for any bathroom, providing for an elevated position in the bath - the ideal aid for getting in and out of the bath safely and with little effort.



Shower chair with backrest	Shower chair with backrest, folding	Shower stool with armrests	DuBaStar folding shower seat	DuBaStar bath board		DuBaStar bath seat	DuBaStar bath seat with backrest
820 – 890 mm	820 – 890 mm	650 – 720 mm	460 – 530 mm		Height		360 mm
460 – 530 mm	460 – 530 mm	460 – 530 mm	460 – 530 mm		Width	710 – 890 mm	710 – 890 mm
530 mm	530 mm	530 mm	475 mm	690 mm 740 mm	Depth	400 mm	440 mm
530 mm	550 mm	440 mm	485 mm	290 mm	Seat surface Weight	400 x 400 mm 2.5 kg	400 x 400 mm 3 kg
3.4 kg	3.8 kg	2.5 kg	2.5 kg	2.1 kg 2.4 kg	Max. load	120 kg	120 kg
120 kg	120 kg	120 ka	120 ka	130 ka	Min. inside bath dimension ¹⁾	480 mm	480 mm

1) upper rim

folded up Min. inside bath

dimension¹

Height Seat height Width Depth Weight Max. load Protrusion,



MOBALUX



MoBaLux shower stool

Order no. 30 13 91 2

- Screw-on legs, dismantles for easy transport
- Armrests and backrest can be added



MoBaLux shower stool Telescope

Order no. 30 13 95 2

- Screw-on and telescopic legs
- Dismantles for easy transport
- Armrests and backrest can be added



MoBaLux armrests

Order no. 30 13 92 2

Easy assembly




Shower stool

Easy assembly



- Appealing design
- Anti-slip seat
- Ideal for small showers
- Space-saving fold-up model



Armrests Backrests MoBaLux folding

		2(00)			SHOWEI SEAL
Height	50 mm	460 – 530 mm	170 mm	390 mm	420 mm ¹⁾
Width	390 mm	390 mm	incl. shower stool: 500 mm		320 mm
Depth	390 mm	390 mm			800 mm (folded up) 370 mm (folded out)
Weight	2.3 kg	2.6 kg	approx. 0.6 kg	approx. 0.9 kg	1.1 kg
Max. load	130 kg	130 kg			120 kg
Colour	White / polished aluminium	White / polished aluminium			
Footprint	450 x 450 mm				

Telescope shower

1) depending on assembly





Safety grip 4290 Order no. 80 92 24 7

- Fits standard baths
- Powder-coated frame
- Clamping screws with protective plastic caps
- Easy to install



Safety grip 4290

Max. load	100 kg
Grip width	130 mm
Grip height ¹⁾	approx. 160 mm
Clamp width	70 – 120 mm

1) from rim of bath



STAINLESS STEEL GRAB HANDLES

Grab handle 5179



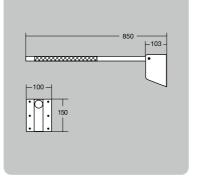
For universal use:

horizontally, vertically, diagonally





Swivel support rail 5100 Order no. 29 25 12 21 2



- Good for use in WC area
- Swivels up without any effort
- Automatically locks in the upper
- For use on the right or left



Order no. 29 25 12 02 2

Grab handle, centre to centre 60 cm Order no. 29 25 12 03 2

Grab handle, centre to centre 70 cm Order no. 29 25 12 04 2

Grab handle, centre to centre 80 cm Order no. 29 25 12 05 2

Grab handle, centre to centre 90 cm Order no. 29 25 12 06 2

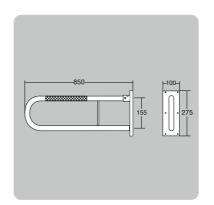
Grab handle, centre to centre 110 cm Order no. 29 25 12 07 2

Grab handle, centre to centre 150 cm Order no. 29 25 12 08 2



Swivel support rail 5120 85 cm

Order no. 29 25 12 53 2 60 cm Order no. 29 25 12 52 2



- Swivels up without any effort
- Stirrup shaped grip bar
- For use on the right or left

	Grab handle 5179	Swivel support rail 5100	Swivel support rail 5120
Length	300 mm 400 mm 450 mm 500 mm 600 mm 700 mm 800 mm 900 mm 1,100 mm	850 mm	600 mm 850 mm
Material	Stainless steel	Stainless steel	Stainless steel
Load capacity	100 kg	100 kg	100 kg

MCWET WHEELED **SHOWER CHAIR & COMMODE**



with 24" drive wheels Fixed axle Order no. 80 13 03 9 Quick release axle (detachable 24" wheels) Order no. 80 13 04 1



With 5" pivot wheels Order no. 80 13 04 0


The McWet range comprises three high-quality, aluminium wheeled shower and commode chairs. All models comply with the scope of the Medical Aids Index (HMV). The 24" version is available with rigid or quick release axle.











Insertable cushion standard

Spare parts

Seat cushion complete with insert and bucket rails

Order no. 291 020 003

Insertable cushion for hygiene aperture

Order no. 30 10 212



Height-adjustable and fold-in



legrests



	24"	5″
Width	630 mm	540 mm
Length with legrest	820 mm ¹⁾ 1,020 mm ²⁾	690 mm ¹⁾ 890 mm ²⁾
Height	950 mm	925 mm
Seat height	530 mm	530 mm
Seat width	430 mm	430 mm
Seat depth	420 mm	420 mm
Seat surface	430 x 420 mm	430 x 420 mm
Weight	17.5 kg	13 kg
Max. load	120 kg	120 kg
Max. height for clearance ³⁾	450 mm	435 mm

Accessories

Commode bucket Order no. 206 700 200 Height adapter 5 cm, 24" (kit) Order no. 80 13 05 9 Height adapter 5 cm, 5" (kit) Order no. 80 13 06 1

3) 5 cm higher with height adapter

¹⁾ folded in

²⁾ folded out

HCDA WHEELED COMMODE

The chrome-plated version of the HCDA wheeled commode features a particularly durable and robust frame. The impact-resistant surface scores especially well in environments where a high level of cleanliness is crucial. The standard equipment includes a white seat pan cut out in the middle section, a padded, closed seat cushion and a toilet bucket.



HCDA wheeled commode Order no. 83 08 09 8







Suitable for standard toilet bowls

Max. height for clearance 41.5 cm (without commode bucket)

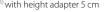



5" wheels, rear wheels with lock

Accessories

Commode bucket with lid Order no. 206 700 200 Height adapter 50 mm (4 parts incl. attachment kit) Order no. 10 66 86 8

	HCDA
Width	560 mm
Height	990 mm
Depth, incl. legrests	950 mm
Seat width / seat depth	450 / 430 mm
Back height	440 mm
Lower leg length	450 - 500 mm
Max. height for clearance	415 mm 465 mm ¹⁾
Hygiene aperture	220 x 240 mm
Weight	14 kg
Load capacity	120 kg
Colour	Chrome







IDEAL ROLLATOR





Back strap

Order no. 29 61 98 02 1


Walking aid holder (additional) Order no. 80 22 23 6

THE STANDARD IN ITS CLASS

The standard steel rollator for indoor and outdoor use meets the requirements of the Medical Aids Index (HMV). The tubular steel frame gives the folding rollator great stability and sturdiness. Infinitely variable adjustment of the handle height enables individual adaptation to the height of the user, and the rheumatic/parking brake makes the rollator a safe companion.

Functions & Details







PU tyres



Rheumatic/parking brake

Specifications

Ideal rollator

Width	590 mm
Depth	570 mm
Handle height	790 - 970 mm
Seat width	390 mm
Seat height	620 mm
Size when folded	270 x 590 x 850 mm
Weight	9.9 kg ²⁾
Load capacity	130 kg
Colour	Silver
Weight	8.9 kg ¹⁾

MORE
PRODUCTS AND
INFORMATION
AVAILABLE AT
WWW.MEYRA.COM



With pre-as-

sembled walking aid holder

CMEYRA

¹⁾ without basket

²⁾ with basket

PETERMANN TRANSFER & REPOSITIONING AIDS

A wide range of transfer and repositioning aids MADE IN GERMANY. High-quality products for a wide range of applications to support people in need of care. Including sliding mats, sliding transfer boards, lifting slings, turntables, transfer sheets and much more. All aids are extremely durable and robust.



Sliding mats




Transfer sheets



Sliding transfer boards



Pull-up and lifting aids



Anti-slide cushions



Evacuation system

The Alpha programme

Outstanding benefits for more hygiene and patient safety:

- high load capacity up to 200 kg
- Textile sliding mats washable at up to 90° C
- Made in Germany
- TÜV tested quality



CATAPULT SEAT UPLIFT









Configurable in five body weight classes



Catapult seat Uplift Order no. 38 01 30 0 Order no. XXL 38 01 30 1


	C
	SITTING & LYING
Catacult coat Holift VVI	

	Catapult seat Uplift	Catapult seat Uplift XXL
Seat height	+ 25 mm	+ 100 mm
Seat surface	400 x 450 mm	400 x 450 mm
Max. load	100 kg	160 kg
Body weight	43, 55, 68, 82, 100 kg	90, 115, 130, 160 kg
Weight	3.7 kg	3.7 kg

16 17

1.200

LUMBAR SUPPORT & ARTHRODESIS CHAIR



MODERN OFFICE SWIVEL CHAIR WITH LUMBAR SUPPORT OR ARTHRODESIS SEAT

The range of options meets all requirements for optimum ergonomics in the workplace. These include individually adaptable components for body-contoured sitting, synchronous mechanism for dynamic sitting, back pressure adjustment, ergonomically shaped seat and back section. Relieving lumbar support, various armrest options, a headrest and different seat heights are optionally available. Attractive fabrics and colours round off the programme.



Cruciform base

- Good foot space
- Optionally available in aluminium black or aluminium silver
- Extra large rollers with 60 mm diameter can easily move across slightly uneven surfaces
- Also available in plastic or aluminium, black

Rollers

Available:

- for carpet flooring with brake locking (also available without locking)
- for hard floors
- for hard floors with brake locking
- without rollers, as carpet gliders



Armrests

Width adjustment not possible with arthrodesis chair

Armrest 4403 (centre) Not adjustable

Armrest 4408 (top left) Height and width adjustable

Armrest 4411 (top right)

Height and width adjustable (not suitable for arthrodesis chair)

Armrest 4412 (bottom left)

Height, width and depth adjustable, swivelling

Armrest 4418 (bottom right)

Height, depth and width adjustable



Backrest design

Schukra backrest

- Ergonomically shaped
- Easy back height adjustment while seated
- Back pressure adjustment, adaptable to upper body weight
- Permanent contact between back and backrest
- Optional: Lumbar support (Schukra) for additional support of the spine
- Optional: Headrest

Specifications

CONFIGURATION MADE EASY The order form for this product can be found at www.meyra.com


Seat cushion depth	460 mm
Seat cushion width	490 mm
Diameter cruciform base	720 mm
Backrest height	500 – 570 mm
Back width, bottom	460 mm
Load capacity	120 kg
Seat height (lifting range of gas spring column)	440 – 530 mm 480 – 580 mm 560 – 690 mm 630 – 830 mm
Distance seat/armrest	140 – 240 mm
Width adjustment armrests	40 mm
Triadi adjustinent difficsts	10 111111

Cover material Textile	Cover material Imitation leather	Cover material Cowhide nappa leather	
Black 4038	Black 4061	Black 4050	
Mid blue 4058	Blue 4063		
Blue 4059	White 4060		
Grey 4056			
Green/turquoise 4057			
Red 4055			
Yellow 4054			






THERAPY & WORKING CHAIR MATRIX



EXTREMELY FLEXIBLE

Thanks to the modular system, the therapy and working chair MATRIX offers many advantages in terms of its vast adaptation range. Different seats and back shapes enable ergonomic sitting and working, and provide optimum support for the back. The arthrodesis seat is adjustable on both sides. Options such as a foot ring or central locking brake enhance everyday use.



Armrests

- Armrests height and width adjustable
- Armrests swivel back as option (use of pelottes not possible)
- Various armrest cushions
- Straight form for use with therapy table
- Armrest in cover colour, pleasantly soft padding (see above)
- Curved shape



Legrests

- As standard without legrests
- Upper parts of legrests fixed or angle adjustable
- Detachable legrests swing-away inwards and outwards
- With legrests additional length adjustment of 10 cm to thigh length
- Lower legrest with two-piece plastic footplate, 4 cm depth adjustable
- Alternatively folding foot ring (see above)



Optional accessories

- Headrest height, angle and depth adjustable
- Pelottes (pair)
- Acrylic therapy table (see above)
- Side padding (pair)
- Electrical switch mounted on armrest, right or left
- Brake lever extension

Specifications

Seat surface one-piece or two-piece (arthrodesis seat)	400 x 430 mm 450 x 460 mm 480 x 480 mm	
Manual seat tilt with fixation	+ 8 ° forwards - 4° backwards	
Seat height taking account of user weight (manual: 50 – 100 kg, 100 – 125 kg, 160 kg; electrical: up to 160 kg	manual: 460 – 610 / 490 – 690 mm electrical: 450 – 650 / 410 – 560 mm	
Backrest	400 x 420 mm (Ergo) 430 x 520 mm (3D incl. headrest) 430 x 520 mm (Medic) 400 x 320 mm (Standard, short)	
Base width	X base: 465 mm H base: 450 mm	
Base depth	X base: 515 mm H base: 515 mm	
Wheels, smooth running, sealed bearing	100 mm / 125 mm	
Brakes	Manual, lever left or right	

Cover material Soft leather Imitation "Bison"

taupe

blue

blue

bordeaux

Cover material Velour
"Trevira CS"
Flame retardant

blue

bordeaux

black

CONFIGURATION
MADE EASY
The order form for this

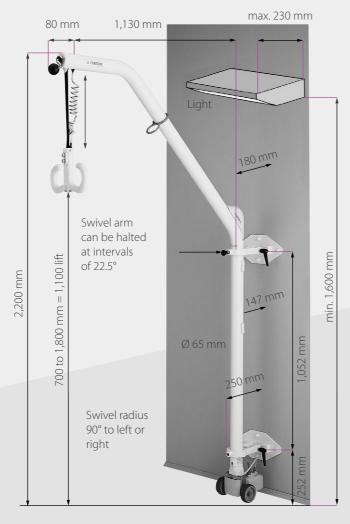
product can be found at www.meyra.com



WALL AND CEILING HOIST

VERY ROBUST **POWERFUL MOTOR**





Curator wall hoist, without wall bracket Order no. 37 10 00 0

Curator wall bracket (pair) incl. fitting kit (all-round) Order no. 37 00 06 0

Curator wall bracket (pair) incl. fitting kit (one side, drywall) Order no. 37 00 06 1 Curator wall bracket (pair) incl. fitting kit (both sides, drywall) Order no. 37 00 06 2 Curator wall bracket (pair) incl. fitting kit (concrete) Order no. 37 00 00 1 Replacement dowel Order no. 37 00 00 2 Spacer 10 mm Order no. 37 00 04 1

Spacer 20 mm
Order no. 37 00 04 2
Spacer 40 mm
Order no. 37 00 04 3

Spacer 80 mm Order no. 37 00 04 4

Spacer 100 mm Order no. 37 00 04 5

TWO HOISTS IN ONE

The Curator wall hoist relieves the burden on the nursing staff and can be operated independently by the patient. The hoist has a large swivel range, can bear loads of up to 140 kg and above all can be used in small rooms to save space. Various lifting slings for different uses round off the product.



Curator floor to ceiling supportOrder no. 37 00 05 6

- For safe hoist stand away from the wall
- Clamp design
- For room heights 2.30 3.10 m
- For mounting to floor and ceiling without the use of tools (tightened by turning the inner tube)
- Weight approx. 32 kg



Curator floor to wall supportCustom design

- For safe hoist stand at the wall
- Fixed mounting on wall
- Made to measure



Curator free stand

Order no 37 00 05 5

- For safe hoist stand away from the wall
- Fixed mounting on floor
- User-friendly
- Max. load depending on floor construction 140 kg

Specifications

Curator wall and ceiling hoist

Lifting capacity	140 kg		
Lifting speed	approx. 20 mm / sec.		
Drive	Power motor 230 V/50 Hz; 180 W; 0,8 A		
Activating time	1 min. / 9 min.		
Protection class	IP 56		
Electr. connection	3.5 m cable to socket 230 V / AC 50 Hz		
Control	Pneumatic button in the handle		
Material	Stainless steel or aluminium		
Carriers	Wear-resistant belt		
Surface	Powder coating		
Colour	Pure white RAL 9010		
Weight	approx. 20 kg		



22 | 2

CURATOR ACCESSORIES



Curator Universal lifting sling

Order no. 37 00 00 4 Order no. 37 00 00 6 (with headrest)

- For wet room use
- Headrest (optional)
- Durable and easy to clean



Curator Universal lifting sling

Order no. 37 00 00 3 Order no. 37 00 00 5 (with headrest)

- For dry room use
- Headrest (optional)
- Durable and easy to clean



Curator hand switch

Order no. 37 00 05 8



Curator toileting belt Order no. 37 00 05 9

- For patients with stability in the neck and shoulder region
- Buttocks not enclosed (for intimate hygiene)
- Chest fastener for secure hold, padded back and armpit region



Curator lifting strap Combination, three-piece Order no. 37 00 00 7


- For wet room use
- Flexible use
- Durable
- Easy to clean

	Curator Universal lifting sling mesh/ with headrest	Curator Universal lifting sling/ with headrest	Curator Toileting belt	Curator Lifting strap combination, three-piece
Material	Polyester	Polyester/cotton	Polyester/cotton	Polyester
Colour	white/blue	blue	blue	white/blue
Lifting capacity				175 kg
Use	Wet room	Dry room		Wet room





DAILY LIVING AIDS



Finger splint 23

Order no. see table below

- Aluminium
- With foam pad (PU foam)
- Can be cut to the required lengthIndividually malleable
- Can be fixed with adhesive plaster or bandage



Form splint 24

Order no. see table below


- Aluminium
- With foam pad (PU foam)
- Can be cut to the required length
- Individually malleable
- Can be fixed with adhesive plaster or bandage



Turntable 6895

Order no. see table below | HMV 22.29.01.0004

- Ideal for mobile nursing staff
- Non-slip surface
- High strength
- Water resistant



Handi-Grip

Order no. see table below

- Ergonomically shaped handle
- for limited finger/hand function
- Special rubber coating
- Suitable for dressing/undressing
- Pull and twist head
- Very light



Stocking pullers

Order no. 30 30 05 2 | HMV 02.40.01.2006

- Helps in pulling on nylons and kneelength stockings
- Relieves strain on the back



Finger splint 23 Form splint 24 Turntable 6895 Handi-Grip Order no. Order no. 30 71 16 2 Order no. Order no. 80 80 71 3 12 mm Width 18 mm 80 80 72 1 80 mm 25 mm 80 80 73 9 Height 6 mm 20 mm 80 80 74 7 30 71 90 2 650 mm 500 mm 550 mm 80 80 75 4 Length 800 mm 30 71 90 3 80 99 09 3 800 mm Depth 380 mm 0.23 kg Weight 1.2 kg 0.35 kg Ø 330 mm Footprint 100 kg Load capacity 2 kg Colour Black / white black / blue Grabber opening 60 mm Handle length 100 mm Grabber rotatable by 90°

SLIP BAG

Standard slip bag

Order no. 30 75 90 2

Good fit

due to body shape in the legated and foot region

U shaped zip

Faux fur lining and water-repellent nylon fabric

Dry cleaning or machine wash 30 degrees



Standard slip bag

Width	450 mm
Length	1,450 mm





CMEYRA®







MEYRA GmbH

Meyra-Ring 2 D-32689 Kalletal-Kalldorf

Tel.: +49 5733 922 - 0 Fax: +49 5733 922 - 9311

www.meyra.com

MEYRA 2021-01 We reserve the right to make technical modifications to our products, and assume no liability for printing errors or variation in colour in our printed matter. **Ident-Nr. 261 504 901**